

# AMCAS Application Workshop



# **AMCAS**

#### **AMERICAN MEDICAL COLLEGE APPLICATION SERVICE**

# Centralized online application service for <u>MD schools</u>

\$175\* – processing fees and one school \$45\* – each additional school

\*2024 cycle fees



### **AMCAS Application Process**

### Primary Application

- Will be distributed to each MD school you apply to
- Includes activity list and personal statement

# **Secondary Application**

- Usually by invitation only
- Typically short answer questions, essays

#### **Interviews**

- Traditional
- Group
- Multiple Mini Interviews (MMI)

**Selection Committee** 

**Decision** 



### **Primary Application Timeline**



#### **Early May**:

AMCAS application opens online (May 1, 2024)



#### **Late May/Early June:**

AMCAS opens for submission (May 28, 2024)



#### **Late June:**

Processed AMCAS applications released to medical schools (June 28, 2024)



### What are med schools REALLY looking for?

PreMed Competencies for Entering Medical Students (AAMC)

#### **Professional Competencies**

- Commitment to Learning and Growth
- Cultural Awareness
- Cultural Humility
- Empathy and Compassion
- Ethical Responsibility to Self and Others
- Interpersonal Skills
- Oral Communication
- Reliability & Dependability
- Resilience & Adaptability
- Service Orientation
- Teamwork and Collaboration

#### **Science Competencies**

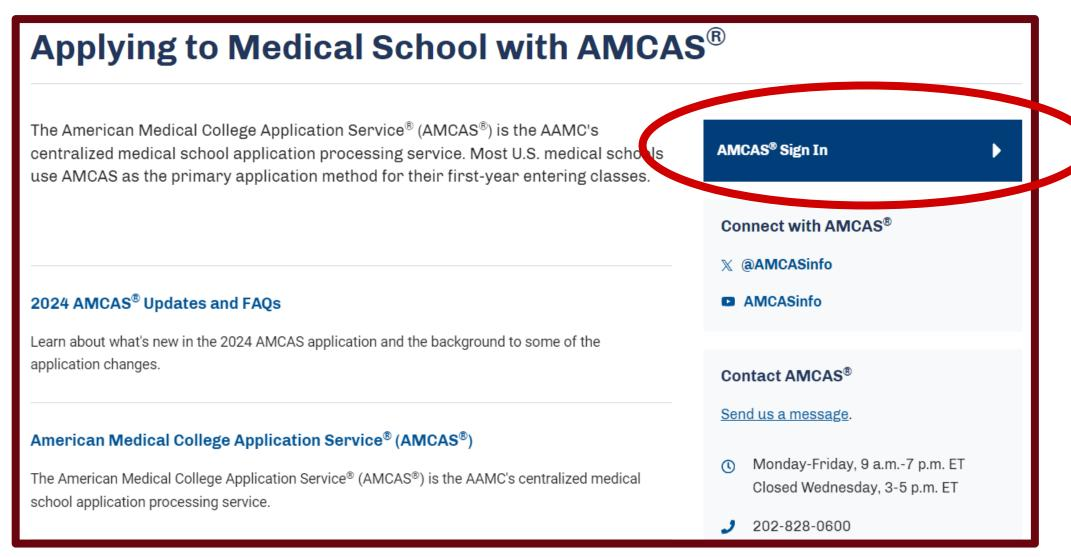
- Human Behavior
- Living Systems

# Thinking and Reasoning Competencies

- Critical Thinking
- Quantitative Reasoning
- Scientific Inquiry
- Written Communication



### **AMCAS WEBSITE**





### **AMCAS WEBSITE**

#### **Upcoming AMCAS Applications**

2025 Application Cycle

This is the application cycle for applicants who intend to start medical school in the summer or fall of 2025.

COMING SOON - LAUNCHES MAY 1, 2024





### **Read the Instructions**



#### **AMCAS®** Participating Medical Schools and Deadlines

Use the AAMC American Medical College Application Service® (AMCAS®) Medical Schools and Deadlines search tool to find application deadlines at participating regular MD programs.

#### AMCAS® FAQs

Frequently asked questions (FAQs) regarding the American Medical College Application Service (AMCAS®) application process. For more detailed FAQs on the AMCAS Letter of Evaluation process including information for letter authors please visit the AMCAS How to Apply section of the site.

#### **AMCAS®** Tools and Tutorials

The AAMC American inedical College Application Service® (AMCAS®) resources, tools, and tutorials for premed students preparing to apply to medical schools.

#### 2024 AMCAS® Applicant Guide

Outline of the current AMCAS application

#### DOWNLOAD 🕹

#### 2024 AMCAS Application Workbook

This resource is designed to help you prepare your materials for the 2024 AMCAS application but does not replace the online application.

#### DOWNLOAD 🕹



### Advisor Release

#### Advisor Release

The school-designated advisor(s) have met AMCAS-established requirements and are bound by confidentiality. Information transferred includes your personal/demographic information, work/activity information, credit hours, MCAT scores, GPAs, the names and types of your recommenders, the names of any other schools you have attended, the medical schools to which you have applied and what action those schools have taken, and the status of your application with AMCAS. Additionally, if you applied for fee assistance through the AAMC Fee Assistance Program, and in your fee assistance application agreed to release award information to your health professions advisor this information will be made available along with your application information.

Do you authorize AMCAS to release your application information to the school-designated advisor(s) at this institution? \*



Helps PPA advisors advise other students!

**Always confidential** 

Helps the PPA office create statistical information



### **Order All Transcripts**



On the application, enter school info, including Concurrent Enrollment



Send transcripts from **EVERY** school

It doesn't matter if you've already transferred your credits to the U!



Order transcripts as soon as you have access to the application (May)



#### Order Online

Please follow the steps below to order an official transcript online.

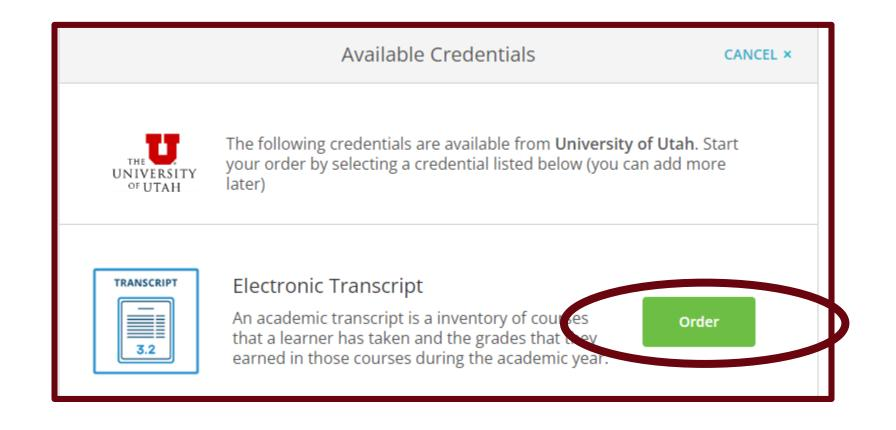
Current or former students with a uNID

Former students who last attended before September 1998

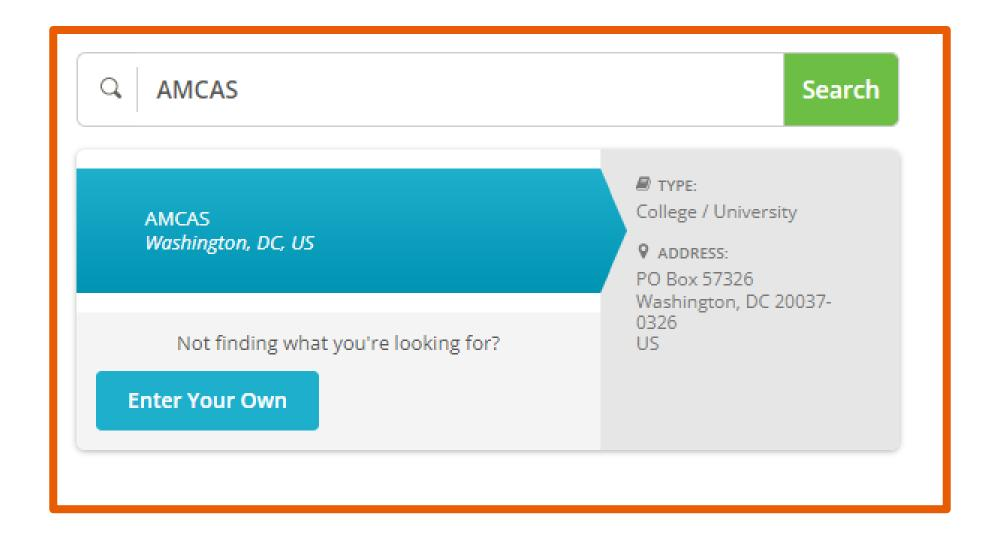
#### Students with a uNID

Students who have attended the university **after** September 1998 have a uNID. You can order an official transcript and have it delivered electronically in as little as 15 minutes. Hardcopy transcript orders will be processed within 1-3 business days. Please note, official transcripts delivered electronically are only available to download for 30 days.

ORDER A TRANSCRIPT ONLINE WITH A UNID







#### Application

**Identifying Information** 

Schools Attended

Biographic Information



Not Submitted to AMCAS

PRINT TRANSCRIPT REQUEST FORMS

#### Transcripts

Required official transcripts must be sent to AMCAS from the Registrar's Office at each school you have attended. Use the Transcript Request Form to provide the Registrar with the information necessary for sending your transcript to AMCAS.

LEARN MORE ABOUT TRANSCRIPT IDS.

I understand that I must have my schools send my transcripts. \*

Completed

Completed

Incomplete

#### **Humboldt State University**

- Dates of Attendance: August 2001 to December 2005
- Transcript ID:

#### The University of Utah

- Dates of Attendance: August 2006 to April 2008
- Transcript ID:

CREATE TRANSCRIPT REQUEST FORM

CREATE TRANSCRIPT REQUEST FORM

#### **From AMCAS Application:**

#### The University of Utah

**Location :** Salt Lake City, Utah, United States of America (the)

Program Type: Postbaccalaureate Undergraduate

Dates Attended : August 2006 to April 2008

Summer School Only: No

Study Abroad Program: No

Advisor Release: Yes

Ter compt Kequireu.

Transcript ID:

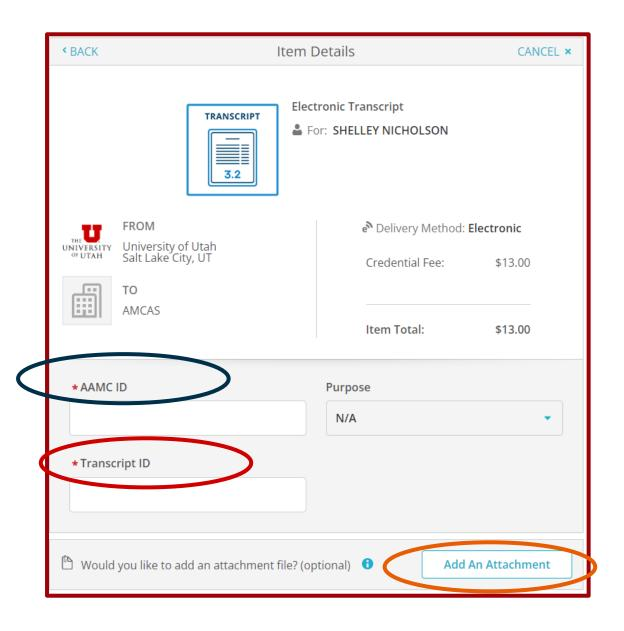
- 1. Click 'Print Transcript Request Form'
- 2. Get the Transcript ID
- 3. Create Transcript Request Form



**Enter AAMC ID** 

**Enter Transcript ID** 

**Upload Transcript Request Form** 





### **Work & Activities**

#### 15 Activities Can (and Should) be Entered

#### **Regular descriptions:**

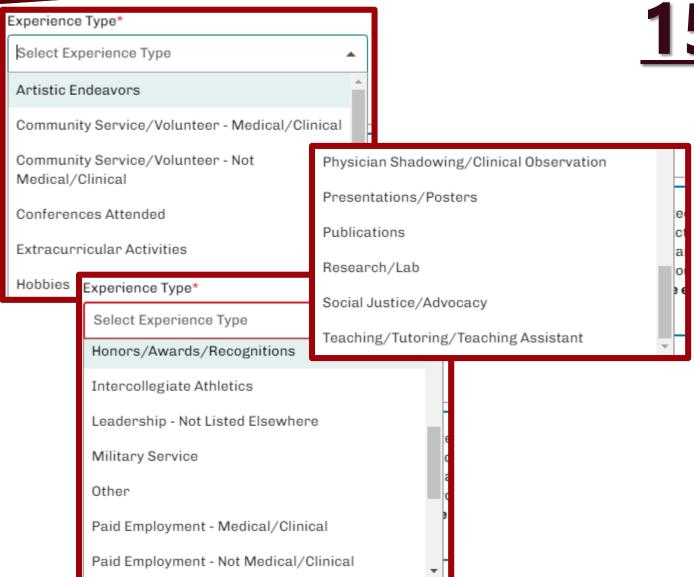
700 characters each (including spaces)

#### **Most Meaningful (three)**

- 700 character paragraph
- 1325 character paragraph

#### **Applicants may indicate repeated activities**

- **Enter up to four separate date** ranges including future end dates up to the start of the matriculation year (*up to August 2025*)
- Specify the total hours spent on the activity for each date range



### 15 Activities

#### **Experience Types**

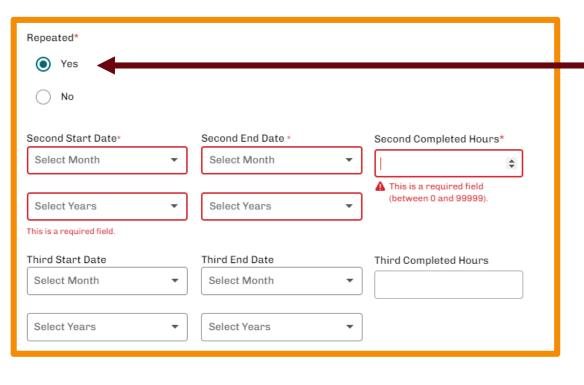
#### **Notice:**

Nothing titled patient exposure!

It's either community service or paid employment that's medical/clinical



### Repeated and Anticipated Activities



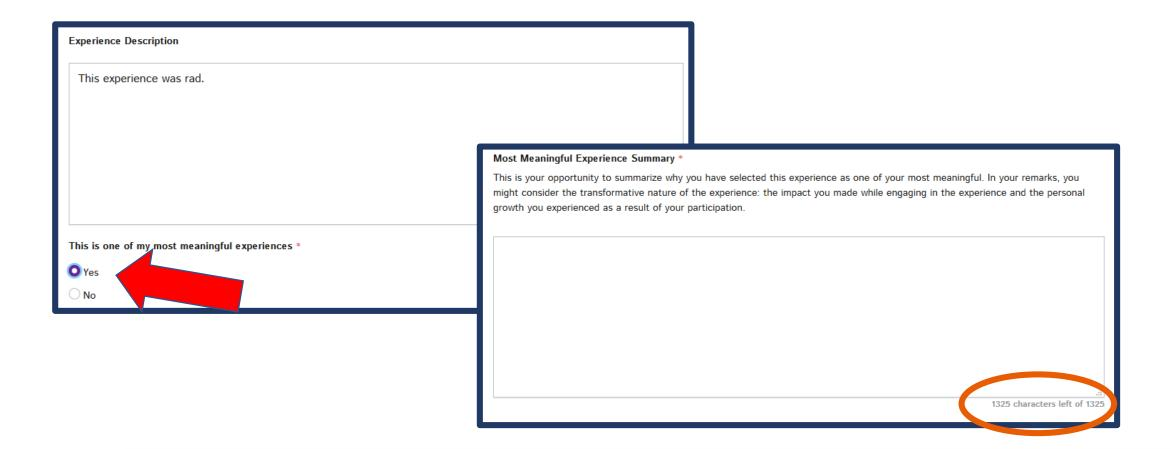
This too!

This allows you to better represent your time and effort.

Take advantage of this!
This allows you to better represent your time and effort.

No

Anticipated Hours						
0	This section enables you to let schools know if you anticipate any additional hours for If you plan to complete any additional hours, please select "Yes" and enter the date reasof hours you expect to complete. Note: The start date of your anticipated hours must current month or later, and the latest end date you may select is August of 2024.	ange and number				
Do yo	ou anticipate completing any hours for this experience in the future?* Yes	*2025				





#### Write your descriptions in a word doc for spell check and character count

- Copy the descriptions to a .txt doc (like notepad) to ensure no weirdness
- Copy text from .txt document into the description text box



### **Regular Experience Descriptions**

**700 characters** *INCLUDING spaces* 

What did you do?

What challenges did you face?

What did you learn?\*

\*If you don't follow up a challenge with what you learned, then you're just complaining!



### Most Meaningful Activities (3)

#### 700 Character Paragraph

Provide context, explain your role

#### 1325 Character Paragraph

When considering which experiences are the most meaningful, applicants will be prompted to:

- consider the transformative nature of the experience
- the impact made while engaging in the activity
- personal growth experienced as a result of participation.



### **Work/Activity Section Tips**

**Limit # of 'I' statements in each description** 

Consider AMCAS and the secondary application as one long application.

Your activity category must be consistent between AMCAS and the secondary application.

Make sure to list all the hours you spend at each organization.

If you held multiple roles in an experience, try to briefly mention them in the description.



### **Entering Shadowing Experiences... EFFECTIVELY**

**DO NOT** enter each shadowing experience as a separate entry

Seriously...don't do this.

## Multiple shadowing experiences can be divided into two separate entries

- Primary care and non-primary care
- Highlight one physician who impacted you the most; list the rest in the description



### **Example**

Total Hours: 38

Experience Type: Physician Shadowing/Clinical Observation Most Meaningful Experience: No

Pediatrician

Experience Name: Physician Shadowing

Contact Name & Title:

Contact Email:

Organization Name:

City / State / Country: / UT / United States of America

Experience Description: Over the past couple of years I have shadowed physicians in various specialties in order to get a feel for the career I plan to pursue. They

Pick one doctor you

want to separate from others.

provided me with invaluable insights into the demands of a physician as well as their reactions towards the newest changes in our

Dates: 10/2011 - 08/2014

Contact Phone:

healthcare system. These opportunities showed me how different the roles can be between a specialist and a primary care provider. It also highlighted the benefits and trade offs between owning a private practice and working for a healthcare organization. These

shadowing experiences ultimately allowed me to reaffirm my desire to go into a challenging but rewarding career in medicine.

Experience Type: Physician Shadowing/Clinical Observation Most Meaningful Experience: No

Experience Name: Physician Shadowing in Hospital/Acute Care and Clinics Dates: 09/2011 - 08/2014 Total Hours: 48

Contact Name & Title:

Contact Email:

Organization Name:

City / State / Country:

Experience Description:

List the organization where your contact person works.

Pick one doctor whom you can trust as contact.

ontact Phone:

Salt Lake City / UT / United States of America

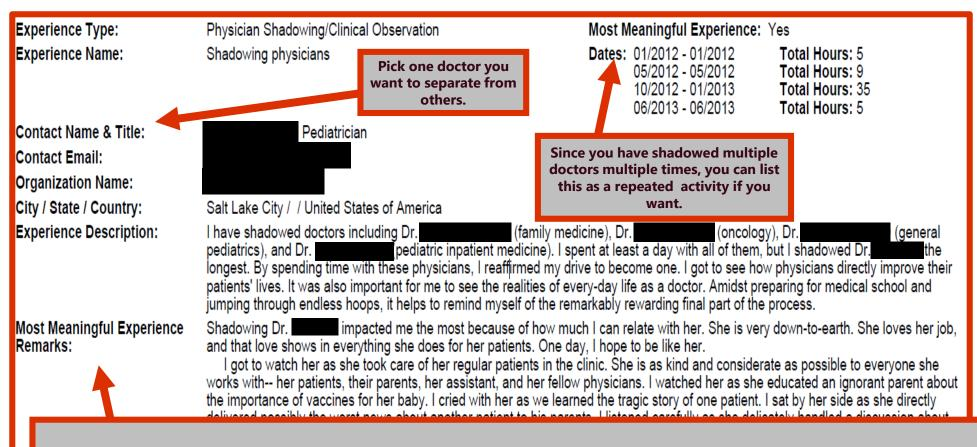
MD, Family Medicine

I have shadowed 10 physicians specializing in Family Medicine, Emergency Medicine, Internal Medicine, Hospice Care, Radiation Oncology and Neurology for a total of 48 hours, with plans to do many more hours prior this year with additional physicians, such as Dr.

Within hospital/acute care settings, I have observed the decision-making process to admit or transfer a patient and how physicians work within a team to care for a diverse group of patients and complaints. My shadowing experience in clinical environments has exposed me to a wide range of care: oncology head/neck Tumor Board meetings, Hospice home visits, and chronic disease management.



### **Another Option: Most Meaningful**



If an activity is chosen as <u>most meaningful experience</u>, use the first 700 characters to describe your role, and the next 1325 characters to describe what <u>lessons</u> you <u>learned</u>, how this was transformative, how you grew as a result of participating in this activity. ...based off of challenges you faced through the activity.



### **Personal Statement**

(5300 characters w/spaces)



# Non-Prompt Prompt: Why You Want to be a Physician

This is **different** from how you were inspired to be a doc



Back up your argument with a specific example from your experience

Choose and elaborate 1-2 of your experiences



Limit the number of 'I' statements



Share your background if it's appropriate



Use the five senses to describe your story





### **REMEMBER YOUR AUDIENCE:**

- They know more than you!
- They have more medical knowledge!
- They know what it's like to be a healthcare practitioner.



This is your time to shine by showing your accomplishments and experience. Do so with grace and humility.

This is not about showing off and being cocky.



### **Suggested PS Approach**

#### From your 15 activities:

- Select top four of your most meaningful experiences!
  - Three for your activities section
  - One for your personal statement!

Why? It allows more room to talk about more meaningful experiences, without repeating what you already wrote in your activities description!



### PS: DON'Ts

**DO NOT** summarize what you listed on the activity list. **DO NOT** repeat what you wrote on the activity list.

**DO NOT** talk too much about other people (family member, mentor, patient, etc). *TALK ABOUT YOURSELF!* 

**DO NOT** use words you don't know/ or how to use.

**DO NOT** overuse medical terminology. **DO NOT** show off your knowledge about medicine.

**DO NOT** assume everyone knows what you know.

**DO NOT** begin with a quotation.

Try to avoid foreign language.

Try to avoid using cliche's. "The look in the children's eyes made it all worthwhile."

Try to avoid humor.



### **Secondary Essays**

- Make sure you understand the topic/questions well.
- DO NOT summarize what you wrote in the activities list
- DO NOT repeat what you wrote in the primary personal statement

**Strategize:** secondaries are one factor in determining how many schools you apply to

**Timing** is critical! Typically 2-4 week deadline to submit



### Composition

**Spelling** 

**Punctuation** 

Grammar

### **Details Matter**





#### **Get Feedback!**

Have people you trust (prof, doctor, med student, family support, PPA advisor (!) Writing Center tutor, etc) read your work and offer feedback.

Be careful not to ask too many people!





### Recommendation Letters

(LORs, Letters of Evaluation, etc)



### **Letter Service Types**

**AMCAS** 

Applying to MD schools ONLY

**AACOMAS** 

Applying to DO schools ONLY

Interfolio

- Applying to <u>more than one</u> application service
  - (MD & DO, DO & TMDSAS (Texas), etc)
- Outside the US: e.g., the Caribbean




### **Types of Letters You'll Need:**

#### **Usually need to submit at least 3 letters:**

Academic Professor (usually science \*BCMP)

**Any Professor** 

Mentoring Letter (any supervisor/mentor of your choice)



- You can upload <u>up to</u> 10 different letters on AMCAS
- You can send more than what is required, but most likely, med schools will not read extra letters



### **How to request LORs**

Contact your professors and supervisors **NOW**!

Provide as much information as possible

Give at least four weeks notice

Get their business card

Input their info as soon as you have access to AMCAS

#### **FOLLOW UP**

- How To Guide
- Instructions for Letter Writers

**PPA Website: Resources / Downloads** 

https://advising.utah.edu/preprofessional/resoursedownload.php



### **AMCAS Letter Service**

# Visit the AMCAS website to learn more about the entire AMCAS letter service process

Choose "Individual Letters" if you are applying for only MD schools.

Print out and save Letter Request Form with letter ID# and give it to each letter writer.

PPA Office does NOT offer committee letters
You need to substitute your committee letter with individual letters. Refer to each school for more information.



#### **Enter Letter Writers' (Evaluators) Information**

Save Letter Request Form and send it to each letter writer

	Name	Letter Status	Letter Id	Actions
~	Linda Belcher, Employment - Linda Belcher	Not Received		LETTER REQUEST FORM DETAILS DELETE



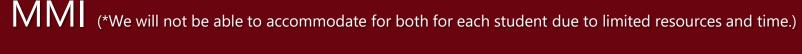
### **Advice from PPA Office**



PPA advisors can review your AMCAS and secondary applications. Send them to your advisor!



We also do mock interviews! Both\* traditional and





Meet with your advisor (more frequently than before!) during the application cycle



### **#1 Piece of Advice from PPA Office**

**After Application Sumbission** 

DO NOT STOP your extracurricular activities after you submit your application



### **Questions?**

### Read the AMCAS Applicant Guide

Schedule an appointment with a PPA advisor!

Email Us: ppa@advising.utah.edu

ppa.utah.edu